

ADVANCED SUBSIDIARY GCE MATHEMATICS (MEI)

4752/01

Concepts for Advanced Mathematics (C2)

THURSDAY 15 MAY 2008

Morning

Time: 1 hour 30 minutes

Additional materials: Answer Booklet (8 pages)

Insert for Question 13

MEI Examination Formulae and Tables (MF2)

INSTRUCTIONS TO CANDIDATES

- Write your name in capital letters, your Centre Number and Candidate Number in the spaces provided on the Answer Booklet.
- Read each question carefully and make sure you know what you have to do before starting your answer.
- Answer all the questions.
- There is an insert for use in Question 13.
- You are permitted to use a graphical calculator in this paper.
- Final answers should be given to a degree of accuracy appropriate to the context.

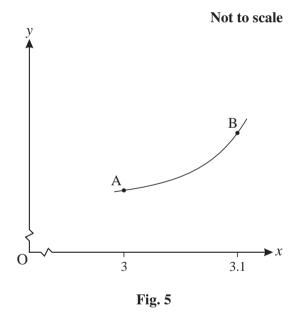
INFORMATION FOR CANDIDATES

- The number of marks is given in brackets [] at the end of each question or part question.
- The total number of marks for this paper is 72.
- You are advised that an answer may receive **no marks** unless you show sufficient detail of the working to indicate that a correct method is being used.

This document consists of 7 printed pages, 1 blank page and an insert.

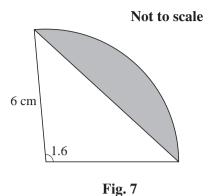
Section A (36 marks)

- 1 Express $\frac{7\pi}{6}$ radians in degrees. [2]
- 2 The first term of a geometric series is 5.4 and the common ratio is 0.1.
 - (i) Find the fourth term of the series. [1]
 - (ii) Find the sum to infinity of the series. [2]
- 3 State the transformation which maps the graph of $y = x^2 + 5$ onto the graph of $y = 3x^2 + 15$. [2]
- 4 Use calculus to find the set of values of x for which $f(x) = 12x x^3$ is an increasing function. [3]
- 5 In Fig. 5, A and B are the points on the curve $y = 2^x$ with x-coordinates 3 and 3.1 respectively.



- (i) Find the gradient of the chord AB. Give your answer correct to 2 decimal places. [2]
- (ii) Stating the points you use, find the gradient of another chord which will give a closer approximation to the gradient of the tangent to $y = 2^x$ at A. [2]
- 6 A curve has gradient given by $\frac{dy}{dx} = 6\sqrt{x}$. Find the equation of the curve, given that it passes through the point (9, 105).

7



A sector of a circle of radius 6 cm has angle 1.6 radians, as shown in Fig. 7.

Find the area of the sector.

Hence find the area of the shaded segment. [5]

- 8 The 11th term of an arithmetic progression is 1. The sum of the first 10 terms is 120. Find the 4th term. [5]
- 9 Use logarithms to solve the equation $5^x = 235$, giving your answer correct to 2 decimal places. [3]
- 10 Showing your method, solve the equation $2\sin^2\theta = \cos\theta + 2$ for values of θ between 0° and 360° . [5]

Section B (36 marks)

11

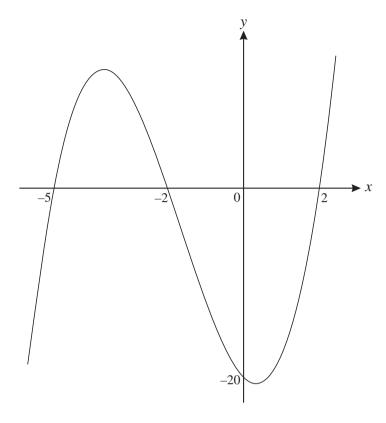


Fig. 11

Fig. 11 shows a sketch of the cubic curve y = f(x). The values of x where it crosses the x-axis are -5, -2 and 2, and it crosses the y-axis at (0, -20).

- (i) Express f(x) in factorised form. [2]
- (ii) Show that the equation of the curve may be written as $y = x^3 + 5x^2 4x 20$. [2]
- (iii) Use calculus to show that, correct to 1 decimal place, the *x*-coordinate of the minimum point on the curve is 0.4.

Find also the coordinates of the maximum point on the curve, giving your answers correct to 1 decimal place. [6]

(iv) State, correct to 1 decimal place, the coordinates of the maximum point on the curve y = f(2x). [2]

[5]

12

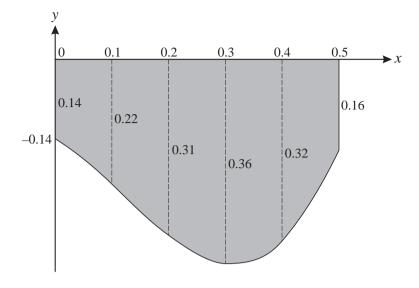


Fig. 12

A water trough is a prism 2.5 m long. Fig. 12 shows the cross-section of the trough, with the depths in metres at 0.1 m intervals across the trough. The trough is full of water.

(i) Use the trapezium rule with 5 strips to calculate an estimate of the area of cross-section of the trough.

Hence estimate the volume of water in the trough.

(ii) A computer program models the curve of the base of the trough, with axes as shown and units in metres, using the equation $y = 8x^3 - 3x^2 - 0.5x - 0.15$, for $0 \le x \le 0.5$.

Calculate $\int_0^{0.5} (8x^3 - 3x^2 - 0.5x - 0.15) dx$ and state what this represents.

Hence find the volume of water in the trough as given by this model. [7]

[Question 13 is printed overleaf.]

13 The percentage of the adult population visiting the cinema in Great Britain has tended to increase since the 1980s. The table shows the results of surveys in various years.

Year	1986/87	1991/92	1996/97	1999/00	2000/01	2001/02
Percentage of the adult population visiting the cinema	31	44	54	56	55	57

Source: Department of National Statistics, www.statistics.gov.uk

This growth may be modelled by an equation of the form

$$P = at^b$$
.

where P is the percentage of the adult population visiting the cinema, t is the number of years after the year 1985/86 and a and b are constants to be determined.

(i) Show that, according to this model, the graph of $\log_{10} P$ against $\log_{10} t$ should be a straight line of gradient b. State, in terms of a, the intercept on the vertical axis. [3]

Answer part (ii) of this question on the insert provided.

- (ii) Complete the table of values on the insert, and plot $\log_{10} P$ against $\log_{10} t$. Draw by eye a line of best fit for the data. [4]
- (iii) Use your graph to find the equation for P in terms of t. [4]
- (iv) Predict the percentage of the adult population visiting the cinema in the year 2007/2008 (i.e. when t = 22), according to this model. [1]