Surname	Centre Number	Candidate Number
Other Names		0



GCSE

C300U10-1





MATHEMATICS – Component 1 Non-Calculator Mathematics FOUNDATION TIER

TUESDAY, 21 MAY 2019

- MORNING
- 2 hours 15 minutes

ADDITIONAL MATERIALS

The use of a calculator is not permitted in this examination.

A ruler, protractor and a pair of compasses may be required.

INSTRUCTIONS TO CANDIDATES

Use black ink or black ball-point pen.

You may use a pencil for graphs and diagrams only.

Write your name, centre number and candidate number in the spaces at the top of this page.

Answer **all** the questions in the spaces provided.

If you run out of space, use the continuation page at the back of the booklet, taking care to number the question(s) correctly.

INFORMATION FOR CANDIDATES

You should give details of your method of solution when appropriate.

Unless stated, diagrams are not drawn to scale.

Scale drawing solutions will not be acceptable where you are asked to calculate.

The number of marks is given in brackets at the end of each question or part-question.

You are reminded of the need for good English and orderly, clear presentation in your answers.

For Examiner's use only					
Question	Maximum Mark	Mark Awarded			
1.	7				
2.	3				
3.	5				
4.	7				
5.	3				
6.	4				
7.	5				
8.	6				
9.	8				
10.	9				
11.	5				
12.	4				
13.	7				
14.	4				
15.	3				
16.	5				
17.	5				
18.	8				
19.	2				
20.	6				
21.	5				
22.	7				
23.	2				
Total	120				

Formula list

Area and volume formulae

Where r is the radius of the sphere or cone, l is the slant height of a cone and h is the perpendicular height of a cone:

Curved surface area of a cone = πrl

Surface area of a sphere = $4\pi r^2$

Volume of a sphere = $\frac{4}{3}\pi r^3$

Volume of a cone = $\frac{1}{3}\pi r^2 h$

Kinematics formulae

Where a is constant acceleration, u is initial velocity, v is final velocity, s is displacement from the position when t=0 and t is time taken:

$$v = u + at$$

$$s = ut + \frac{1}{2}at^2$$

$$v^2 = u^2 + 2as$$

C300U101	0.3

(i) Work out 0.5×100 . (ii) Work out 45 ÷ 10. [1] Write 0.31 as (b) (i) a fraction, [1] [1] (ii) a percentage. Circle the greatest value. [1] 4.07 4.18 4.601 4.0615 4.009 Work out $\frac{4}{5}$ of 45. [2]

2. (a) Halima makes a shape by joining 5 cubes.

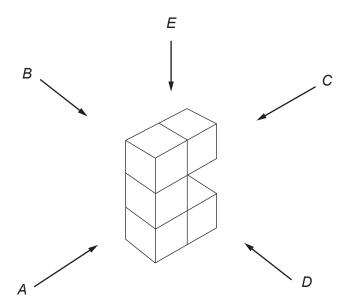
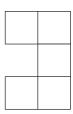


Diagram not drawn to scale

She looks at each of the side elevations, from the positions A, B, C and D, and the plan, from E.

(i) Here is what Halima sees from one of her positions.



Which position is this? Circle your answer.

[1]

Α

В

C

D

Ε

(ii) How many square faces can Halima see from position *C*? Circle your answer.

[1]

1

2

3

4

5

1101	
C300L	25

	5		
(b)) The diagram shows the plan and side elevation of another 3D shape.		
	plan side		
	Circle the correct name for the 3D shape shown.		[1]
	cylinder circle pyramid cone	sphere	
	ey have two offers.		
	Laptop insurance Offer 1 One payment only £60 for one whole year Laptop insurance Of Pay monthly 12 months for £4.50 pe		
(a)	Mika wants to buy insurance for his laptop. Show that if Mika uses Offer 2 he will save 10% of the cost of using O	ffer 1.	[3]
(b)) During April, Cover Insurance sold 630 policies.		
	How many policies per day, on average, did they sell for this month?		[2]

3.


4. (a) (i) This table shows the total number of medals won by four countries in the 2012 London Olympic Games.

Country	Number of medals
Brazil	17
Kenya	12
Jamaica	12
South Africa	6

Draw a bar chart to show this information.

[3]

2012 Olympic Medals Won



_	
ò	
Ξ	
\preceq	
ö	
e	^
\circ	C

The pictogram shows the total number of medals won by the same four countries (ii) in the 2016 Rio Olympic Games.

Brazil			-
Kenya			
Jamaica		6	
South Africa			

represents 4 medals Key:

Use the information given in the table and pictogram to complete the sentences below:

The total number of medals won by Brazil in 2016 is more than they won in 2012.

The total number of medals won by 2016 is 4 more than they won in 2012. [2]

(b) In 2016, the total of gold, silver and bronze medals won by China was 70.

They won:

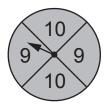
- 18 silver medals,
- the same number of gold medals as they did bronze medals.

How many gold medals did China win?				
gold medals				

Turn over. © WJEC CBAC Ltd. (C300U10-1)

5.





The diagram shows a fair 8-sided dice, numbered from 1 to 8, and a fair spinner.

Jamie rolls the dice and spins the spinner. He then multiplies the two scores.

(a) Complete the diagram to show all Jamie's possible outcomes.

Spinner

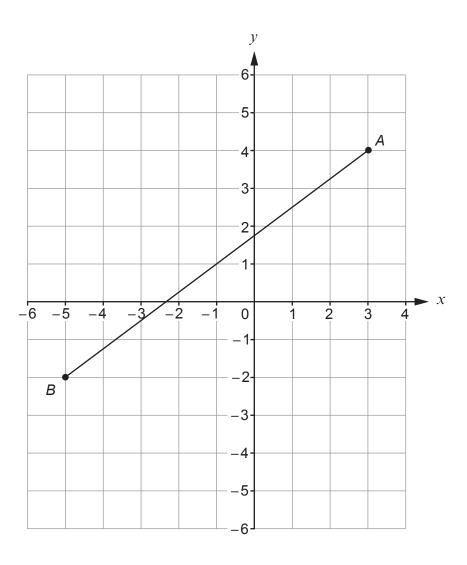
10	10	20			50	60	70	80
9	9	18		36		54	63	72
×	1	2	3	4	5	6	7	8

Dice

	- 1	
L		

(b)	Find the probability that Jamie's outcome is an even number greater than 50.	[2]
• • • • • • • • • • • • • • • • • • • •		
•••••		•••••

6.



The line AB is drawn on the 1 cm grid above.

(a) (i) Write down the coordinates of A.

[1]

A (...... ,)

(ii) The point *C* is the mid-point of *AB*.

Mark the position of the point *C* on the grid.

[1]

[2]

(b) The line BD is parallel to the y-axis. Triangle ABD is a right-angled triangle.

Mark the position of point *D* on the grid and write down the length of *AD*.

Length AD = cm

030

© WJEC CBAC Ltd. (C300U10-1) Turn over.

7.	(a)	Sim	plify

1	í۱)	2a	_	h	+	5a	_	3/	า
۱	ш.	,	$_{2}u$	_	U		Jи	_	IJυ	ı.

[2]

(ii)
$$1 + 4 \times c \times c$$
.

[1]

(b) (i) This formula converts a UK shoe size to a Japanese shoe size.

Japanese size = UK size + 19

Yuto wears a Japanese size 29.5.

What would Yuto's shoe size be in the UK?

[1]

(ii) This table shows the equivalent shoe sizes used in the UK and the USA.

UK size	5	6	7	8	9
USA size	6	7	8	9	10

Complete this formula connecting the UK size and the USA size.

[1]

UK size =

3300U101

8. The table shows nutritional information about a bottle of the sports drink, *Fitade*.

Nutritional Information	per 100 ml	per bottle
Energy (kilocalories)	28	
Carbohydrate (grams)	6·25	25
of which sugars (grams)	4	16
Salt (grams)		0.4

(a)	Complete the table.	[3]
***********		· · · · · · ·
		· · · · · · · ·
•••••		••••••
(b)	One afternoon, Tori drinks 3 full bottles of <i>Fitade</i> .	
	How many millilitres of <i>Fitade</i> does Tori drink altogether, and how many grams of does this contain?	salt [2]
•••••		· · · · · · ·
		· · · · · · · ·
	She drinks ml containing grams of salt.	
(c)	Show that sugars are 64% of the carbohydrate in <i>Fitade</i> . You must show all your working.	[1]

- **9.** Petra is shopping with 2 of her friends.
 - (a) She buys a note book and six identical pencils.



The note book costs the same as 2 of the pencils. Her bill is £16.80.

(i)	How much does a note book cost?	[3]
•••••		
(ii)	Petra pays with a £50 note. She is given £34.20 change.	
	She tells the shopkeeper,	
	"You have given me too much change."	
	Is Petra correct?	
	Yes No	
	Show how you decide.	[1]
•••••		

(b) The 3 friends go to a café. Here is part of the menu.

N : 1	
Drinks	
Flat white	£4.25
Latte	£3.95
Americano	£2.95
Tea (per pot)	£3.00
Cakes	
Cupcake	£2.00
Cake of the day (per slice)	£4.00



Each of the 3 friends orders one drink and one cake from this menu.

They save a total of exactly £5 using the 3 for 2 offers. Their bill totals £16.50 **after** the saving has been taken off.

What drinks and cakes did the 3 friends order?

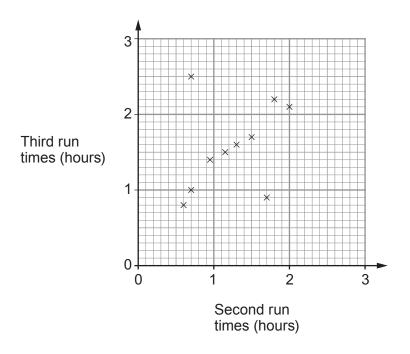
[4]	ır working.	must show all your v	You mu
			Duiselee
			Drinks Cakes
	······································		

- **10.** Twelve members of a running club take part in three runs.
 - (a) The table shows the times taken, in hours, by the 12 runners to complete the first run.

1.2	0.9	2.5	1.3	2:1	2.6
1.8	2.0	2·1	2·1	1.5	2.2

(i)	Find the mode of the times.	[1]
(ii)	Find the range of the times.	[1]
(iii)	A runner was chosen at random from those who took part in the first run. Find the probability that this runner took at most 1.5 hours.	[1]

(b) The scatter diagram shows the times it took 10 of the runners to complete the other two runs.



One of these 10 runners was injured during the third run and walked most of (i) the way.

Circle the plot most likely to represent this runner on the scatter diagram. [1]

(ii) The times, in hours, taken by the remaining 2 runners were:

	Runner 11	Runner 12
Second run	1.8	2·2
Third run	1.9	2.4

Plot these times on the scatter diagram.

[2]

Using the information on the completed scatter diagram, what was the difference (iii) between the fastest time for the second run and the fastest time for the third run? Give your answer in minutes.

••••	 	······································
***************************************	 	•••••••

Turn over. © WJEC CBAC Ltd. (C300U10-1)

11. *(a)*

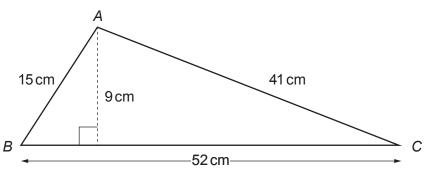


Diagram not drawn to scale

Work	out	the	area	of	triangle	ABC.
------	-----	-----	------	----	----------	------

[2]

Examiner

only

Area *ABC* =cm²

(b) This shape is made from two rectangles.

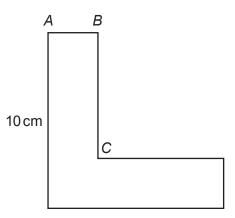


Diagram not drawn to scale

The shape has one line of symmetry. The perimeter of the shape is 40 cm. The length of *BC* is 4 times the length of *AB*.

Work out the le	ength of <i>BC</i> .
-----------------	----------------------

[3]

BC = cm

© WJEC CBAC Ltd.

12. The diagram shows the position of two points, *A* and *B*. The scale is 1 cm represents 1 km.



1 cm represents 1 km

(a)	Measure and write down the bearing of <i>B</i> from <i>A</i> .	[1]
(b)	Point <i>C</i> is 5 km from <i>A</i> and 6 km from <i>B</i> . The bearing of <i>C</i> from <i>B</i> is an acute angle. Complete the diagram to find the position of point <i>C</i> .	[3]

13.	Stepl	h is a baker.						
	(a)	She bakes 42 white rolls and 60 brown rolls.						
		Write the ratio of white rolls to brown rolls in its simplest form.	[2]					
		white rolls : brown rolls =:						
	(b)	Steph makes scones in three flavours: cheese, fruit and plain. She makes: 4 times as many fruit scones as cheese scones,						
		 3 times as many plain scones as cheese scones. 						
		She sells each scone for the same price. She makes a total of £96 from the sale of all the scones.						
		How much does she make from the sale of the plain scones?	[3]					
	•••••							
	•••••							
	•••••							
	(c)	Steph makes and sells birthday cakes. Each cake costs £54 to make. She makes a profit of 15% on each cake.						
		What is the selling price of Steph's birthday cakes?	[2]					

	•••••	Selling price = £						

Examiner only

14.

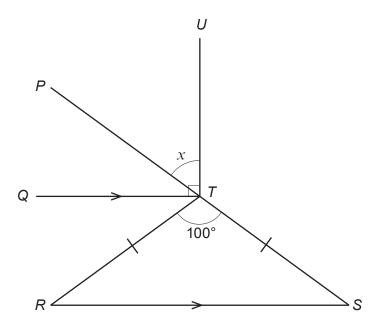


Diagram not drawn to scale

Show that $x = 50^{\circ}$. Give a reason for each step of your answer.	[4]

15.	Terry	is doing his homework.				
	(a)	He is trying to find the value of	f x when			
			x: 2 = 30: 12			
		He writes:	-18 x: 2 = 30: 12			
			The rule is -18 So $x = 20$			
		Explain why Terry is wrong.		[1]		
	(b)	Terry's next question is: A factory production line makes 275 thousand cans of drink in 5 hours. How many hours would it take for this production line to make 165 thousand cans of the same drink? You may assume each can is the same size.				
		Terry thinks the answer is 3 ho	purs.	•		
		Is Terry correct?				
		Yes	No			
		Show how you decide.		[2]		
	·····					

40	(0)	Calculate	3	7
10.	(a)	Calculate	7 +	<u>9</u> .

	Give your answer as a mixed number.	[3]
(b)	When a fraction is divided by $\frac{1}{3}$ the answer is $\frac{6}{7}$. Find this fraction.	[2]

[2]

17.	Huw	is paid a w	eekly	wage.								
	Every	week he:										
			•	saves $\frac{1}{5}$								
			•	spends 70	0% of the	money h	e has le	eft on h	is living	expens	ses,	
			•	spends al	I that rema	ains on h	is socia	l life.				
	(a)			w saves £4 es Huw spe		social life	e?					[3
				o i ioni opo								Į.
	•••••											
	•••••											
	•••••											
	•••••											

What percentage of his weekly wage does Huw spend on his social life?

(b)

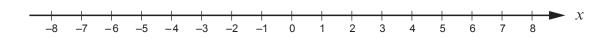
[2]

18.	(a)	Solve	19 –	4x =	11.
	۱۳۰/				

(b) Solve $\frac{2x-3}{4} = 3x$. [3]

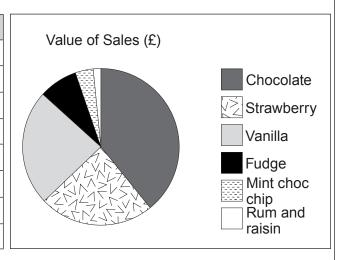


(ii) Represent your answer to part (c)(i) on the number line below. [1]



- **19.** Cherie is in charge of marketing for a tourist attraction.
 - (a) One weekend, she collects some data about the value of ice cream sales from the café. She records her data in a table and uses it to draw a pie chart.

Ice cream flavour	Value of sales (£)
Chocolate	500
Strawberry	300
Coffee	0
Vanilla	300
Fudge	100
Green tea	0
Mint choc chip	50
Rum and raisin	20



	State one criticism of the use of a pie chart to display her data.	[1]
•••••		•••••

(b) Cherie also records the number of visitors to the tourist attraction each season for 4 years.
Her results are shown in the table

	Season	Winter	Spring	Summer	Autumn
	2015	9	14	19	13
Visitors	2016	9	13	17	12
(thousands)	2017	6	11	14	9
	2018	4	8	15	10

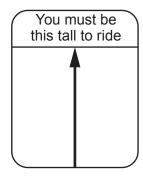
Со	omment or	n the trend ir	n the annua	I number o	f visitors sh	nown by the	data in the ta	able. [1]

(a)	$120 = 2^3 \times 3^k \times 5$ Find the value of k .	[1
(b)	Write 168 as a product of its prime factors.	[2
(c)	LoWatts Ltd makes light bulbs that are identical in size.	
	They have regular orders from <i>Company A</i> for 120 light bulbs and from <i>Company B</i> for 168 light bulbs.	
	LoWatts Ltd uses one size of box to supply both Company A and Company B. Each box used contains the same number of light bulbs and is full. The number of boxes used is as few as possible.	
	How many light bulbs does each box hold?	[3
•		
•••••		•••••

21. When Jenna was measured recently she was 127 cm tall, correct to the nearest centimetre.

For safety reasons, the minimum height for a person to ride the Big Coaster at a funfair in the USA is 50 inches.

You are given: 20 inches = 50.8 cm.



(a) Using the information given, decide whether it might possibly be safe, it is definitely safe, or it is definitely not safe for Jenna to ride the Big Coaster.

	Migh	t possibly be safe		Definitely safe		Definitely not safe	
	Shov	v how you decide.					[3]
•••••							 ······································
							 ······································
							 ······································
(b)	(i)	State an assumpt	ion tha	at you have made	in your	answer to part (a).	[1]
	(ii)	Comment on the	effect t	that your assumpt	ion has	s had on your decision	[1]
	••••••						

© WJEC CBAC Ltd.

(C300U10-1)

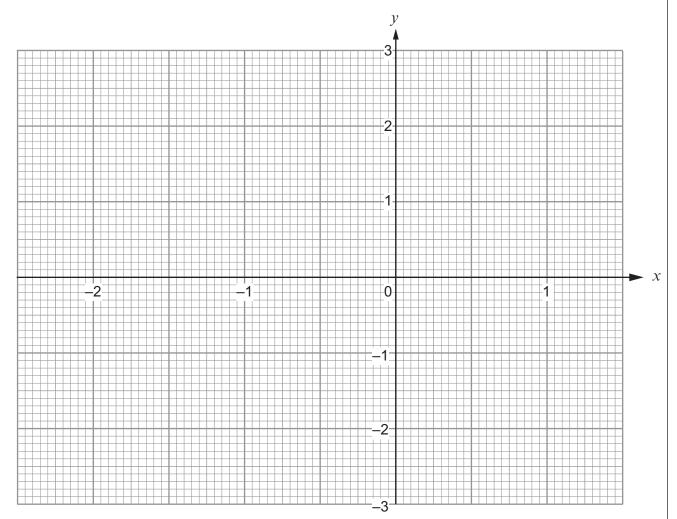
22. The table shows some of the values of $y = x^2 + x - 1$ for $-2 \le x \le 1$.

X	-2	-1	-0.5	0	1
$y = x^2 + x - 1$		–1	− 1·25		

	(a,) (Com	plete	the	table	above.
--	---	----	-----	-----	-------	-----	-------	--------

[2]

(b) On the graph paper below, draw the graph of $y = x^2 + x - 1$ for $-2 \le x \le 1$. [2]



(c) State the equation of the line of symmetry of the curve $y = x^2 + x - 1$. [1]

(d) Use your graph to solve $x^2 + x - 1 = 0$.

[2]

Examiner only

23.

$$\mathbf{p} = \begin{pmatrix} 4 \\ 2 \end{pmatrix}$$
 and $\mathbf{q} = \begin{pmatrix} -3 \\ 2 \end{pmatrix}$

Work out the column vector $\frac{1}{2}\mathbf{p}-\mathbf{q}$. [2]

$$\frac{1}{2}\mathbf{p} - \mathbf{q} = \left(\qquad \right)$$

END OF PAPER

For continuation only.	Examiner only

BLANK PAGE

BLANK PAGE